



Prolec's Australian made 4, 6 or 8 way panels, enable you to build your own customised circuit breaker / switch panel. Simply order the panel that suits your requirements, then order the switches and circuit breakers (sold separately). Switches are available with different electrical configurations and the switch actuators come in a wide variety of symbols & labelling. Our manual reset circuit breakers are available in ratings from 3A to 20A. Once the switches and breakers are fitted into the panel, connect your cables to them using standard 1/4" Q/C terminals.



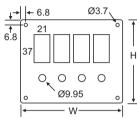




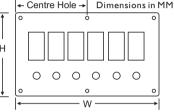
PROPNLI4V4WSB

PROPNLI4V6WSB

PROPNLI4V8WSB



4 Way Panel



6 & 8 Way Panel

Dimensions

135 x 110mm

190 x 110mm

240 x 110mm

13 x 10.5mm

48 x 23mm

 $(W \times H)$

| RELAI | ED | ĸΟ | ט | U | C | ١ | 3 |
|-------|----|----|---|---|---|---|---|
| | | | | | | | 4 |





Rocker Switch Snap Mount (Refer page 174)

Circuit Breaker 3/8"-27 Bushing (Refer page 54)





Hardware Black

Centre

Hole

95mm

I20mm

9.5mm

37 x 21 mm

Panel Material: Aluminum Black Powder Coated.

Panel Thickness: 2.3mm

PROPNLI4V4WSB

PROPNLI4V6WSB

PROPNLI4V8WSB

Part

Number

VHP01

14HP38

Hardware: Includes black countersunk screws.

Note: Switches & circuit breakers are not included with the panel.

Description

4 Way Blank Panel

6 Way Blank Panel

8 Way Blank Panel

Hole Plug Breaker

Hole Plug Switch

Rocker Switch Hole Plug 37x21mm

Circuit Breaker Hole Plug 3/8" (9.5mm)





How to order to complete your custom DIY switch breaker panel:

Step One: Choose a 4, 6 or 8 way blank panel. (As above) Step Two: Choose the rocker switch units / bases. (Page 174)

Step Three: Choose the rocker switch actuators / covers. (Page 174)

Step Four: Choose the panel mount circuit breaker for each position. (Page 54)

Step Five: If required choose protective boots for the circuit breakers. (Page 54)

Weatherproof Boots Clear or Black Options 3/8"-27 Thread, IP67 (Refer page 54)

Sample Loaded 8 Way Panel (Non Wired).

Carling Rocker Switches Contura V, Series II Laser Etched LED Lens

Series 14, 15 or 16 Circuit Breakers Manual Reset TIII (Weatherproof Boot Black)

Mechanical Products



Loaded Front View 8 Way Switch & Breaker Panel



Loaded Rear View 8 Way Switch & Breaker Panel

